AC -> DC SWITCHING POWER SUPPLY

LP1500D SERIES

All the patents are held accountable counterfeiting.

Features



Green Power

- Din Rail / Screw Mounting Dual Purpose
- Easy mounting (one-step installation)
- Comply with High Efficiency Power 80Plus Criterion
- "Output Voltage Monitor "Display
- Fan speed control
- 100% burn-in test
- 2 years warranty
- Output modify range: 3V~200VDC
- DIMENSIONS:100(H)*110(D)*90(W)mm WEIGHTS: 820g

General specifications

INPUT

90~132/180~264VAC(Selectable) Input range Input frequency

Inrush current (25°C)

220~380VDC 47~63Hz 20A/110VAC 40A/220VAC

OUTPUT

Hold-up time 13ms Short protection Autorecovery **Over load protection** Automatic power limited **Optional 5V/3A AUX output** for models which output voltage lower than 40VDC

Detail specifications

500 Watts

MODEL	O/P Volt	Load(Current) 1			Ripple	Line	Load	Efficiency	O.V.P
WODEL	Adj. ± %	Min.	Rated	Max.	Noise ₄	REG. 2	REG.	5	0
LP1500D-48M	V : +48V ±10%	0A	10.4A	10.4A	480mV	±1%	±2%	85% Ref.	64.6 ~ 71.4V

Please Choose Fit Function, And Fill In The Blank With Suitable Words.

Order Model:LP1500D-48M



NOTE

- 1. Each output can provide up to maximum load, but total load can not exceed rated output power.
- 2. Line regulation is measured from low line to high line at rated load.
- 3. Load regulation is measured from 20% to 100% of rated load at 220VAC input.
- 4. Ripple & Noise are measured with 20MHz oscilloscope at 220VAC by using a 20cm long 12" twisted pair-wire with a 0.1uF/630V metal capacitor & a 47uF electrolytic capacitor parallel on the test point. 5. Efficiency is measured at rated load and 220VAC input.
- 6. Hold-up time is measured at rated load and 220VAC input.
- 7. With
 are no CE safety approval.
- 8. With **A** are no Monitor Display ONLY.
- 9. Output Voltage Adjustable is measured on 5% of rated load.
- 10. The product uses metal enclosure for cooling. To ensure product lifespan, a clearance of at least 1 cm at the side of the product, 2 cm at top and bottom of the product should be maintained when installing.
- 11. Reign Power reserve the right to change specifications at any time without notice.

WEB : http://www.switching-powers.com E-mail: rp21003f@ms7.hinet.net

Tel: 886-2-22997550 Fax: 886-2-22997596

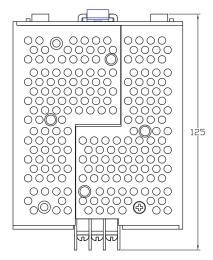


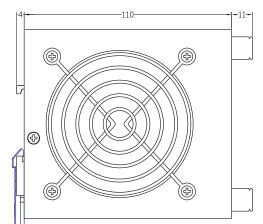
AC -> DC SWITCHING POWER SUPPLY

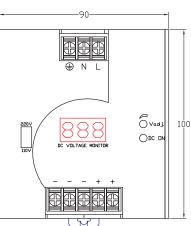
LP1500D SERIES

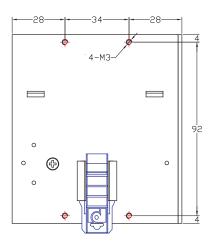
All the patents are held accountable counterfeiting.

Mechanical Details









Panel Designation

CASE NO. : CS500DR UNIT : mm DIMENSION : 100(H)*110(D)*90(W) MATERIAL : ALUMINUM COLOR : ORIGINAL ALUMINUM

Symbol	Description				
L	Line Terminal Of AC Input (No Polarity At DC Input)				
N	Neutral Terminal Of AC Input (No Polarity At DC Input)				
Ð	Grounding (Earth)				
+	DC Positive Output Terminal				
-	DC Negative Output Terminal				
DC Voltage Monitor	Display Output Voltage				
V adj.	Potentiometer For Output Voltage				
DC ON	Blue LED Indicator				

Tel: 886-2-22997550 Fax: 886-2-22997596

